

Modulo Series

Revised March 2023

Modulo-X and Modulo-R Air-to-Air Thermoelectric Cooling Systems



Single, double and triple Modulo-X coolers.

The **Modulo-X** is a general purpose unit suitable for most applications.

The Modulo-R is optimised for deep refrigeration applications.

Overview.

The **Modulo** thermoelectric coolers have been developed to service a wide range of thermal management applications using a common form-factor. They are intended for use in standard 12V, 24V, or 48V fixed-voltage applications or, if connected to the Peltech Optidrive® range of controllers, offer a wide and reversible heating / cooling capacity with controllable power usage. The coolers are available in single, double and triple width as a single unit. Front or rear mounting is via the side supports for the coolers. Electrical connections are on the hot side when used in cooling mode.

The following table summarises the main parameters of the Modulo-X coolers.

Parameter	Modulo-X Single	Modulo-X Double	Modulo-X Triple	
Base unit size (mm)	253 (L) x 165 (W) x	253 (L) x 290 (W) x	253 (L) x 415 (W) x	
	229 (H)	229 (H)	229 (H)	
Panel cutout (mm)	253 (L) x 135 (W)	253 (L) X 260 (W)	253 (L) X 385 (W)	
Mass (kg)	4.8kg	9.3kg	14.3kg	
Operating DC voltage	12, 24, Optidrive	24, 48, Optidrive	24, Optidrive	
Integrated 10kΩ	Yes, 2	Yes, 2	Yes, 2	
Thermistor ^{&}				
Cold side fan (mm)	120 x 38 (10W) Qty:1	120 x 38 (10W) Qty:2	120 x 38 (10W) Qty:3	
Hot side fan (mm)	120 x 38 (19W) Qty:1	120 x 38 (19W) Qty:2	120 x 38 (19W) Qty:3	
Cooling @ +20°C (W)+	≥ 235W	≥ 430W	≥625W	
Cooling @ +0°C (W)+	≥ 150W	≥275W	≥400W	
Minimum ΔT ⁺	≥ 40°C	≥ 75°C	≥ 45°C	
(Cold side minimum)	< -20°C	< -40°C	< -20°C	
Peltier Element	20A @ 12V DC	20A @ 24V DC	30A @ 24V DC	
Operating current*	10A @ 24V DC	10A @ 48V DC		
IP68 Option?	Yes	Yes	Yes	
Heating @ T _{amb} =20°C	350W	700W	1KW	

The following table summarises the main parameters of the Modulo-R cooler.

Parameter	Modulo-R Single			
Base unit size (mm)	253 (L) x 165 (W) x 235 (H)			
Panel cutout (mm)	251 (L) x 135 (W)			
Mass (kg)	4.8kg			
Operating DC voltage	12, Optidrive			
Integrated 10kΩ Thermistor ^{&}	Yes, 2			
Cold side fan (mm)	120 x 25 (5W) Qty:1			
Hot side fan (mm)	120 x 38 (19W) Qty:1			
Cooling @ +20°C (W) ⁺	≥ 205W			
Cooling @ +0°C (W) ⁺	≥ 140W			
Minimum ΔT ⁺	≥ 65°C			
(Cold side minimum)	<-35°C			
Peltier Element Operating current*	39A @ 12V DC			
IP68 Option?	Yes			
Heating @ T _{amb} =20°C	400W			

[&] Type NTC 10K ±1%, β=3380K ±1%

⁺ Measured with an ambient temperature of 41°C

^{*} Operating current is approx. 20% higher for the first few seconds.

NOTE: Providing there is no condensate build-up on the cold side extrusion the unit can be operated in any orientation. If there is a possibility of condensate forming then the unit should be mounted in such a way that condensate cannot fall on to the cold-side fan. If the unit is to be operated below 0°C for extended periods it is recommended the TCS thermoelectric de-humidifier unit is used in conjunction with the cooler to prevent excessive frost build up. Alternatively, the cooler controller should be programmed with a defrost cycle.

These units are designed for indoor use. Higher IP ratings are available upon request.

Optidrive controllers

All Optidrive controllers have a fixed fan voltage output and a variable Peltier element voltage. The modulation voltage range of the controller is from 40% to 105% of rated output. An intuitive touch screen interface is used to control the various functions of the unit and this permits setpoint adjustment, On/Off control, Heating / Cooling etc. The controller can interface directly to the temperature sensors built into the Modulo® cooler or a separate $10K\Omega$ NTC thermistors can be used.

When used with the Optidrive® controller, the Modulo series products are able to achieve a very high operating efficiency at part load due to the variable voltage used to power the Peltier elements in the cooler. The controller will automatically adjust the setting to maximise the Coefficient of Performance of the coolers powered by it.

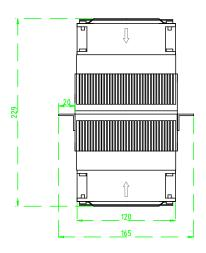
The following table gives the recommended maximum number of coolers per controller:

Optidrive Controller	Max Fan	Modulo-X	Modulo-X	Modulo-X	Modulo-R
	Power	Single	Double	Triple	Single
750-12 (2 cooler connections)	100W	2			1
750-24		2	1	1	
1000-12 (3 cooler connections)	150W	3			2
1000-24		3	2	1	
2000-24 (6 cooler connections)	200W	6	4	2	
2000-48			4		
3000-24 (8 cooler connections)	300W	8	5	3	
3000-48~			5		

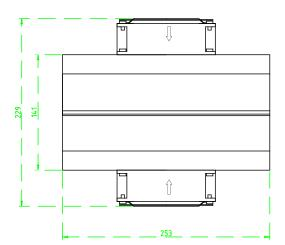
[~] These controllers require a 16A or higher mains connection @ 230V.

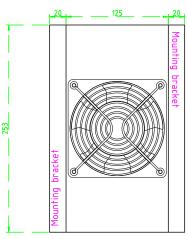
Mechanical Drawings

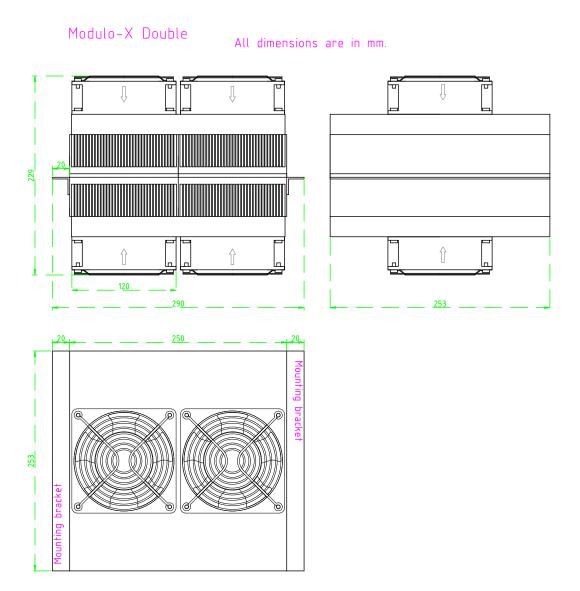
Modulo-X Single

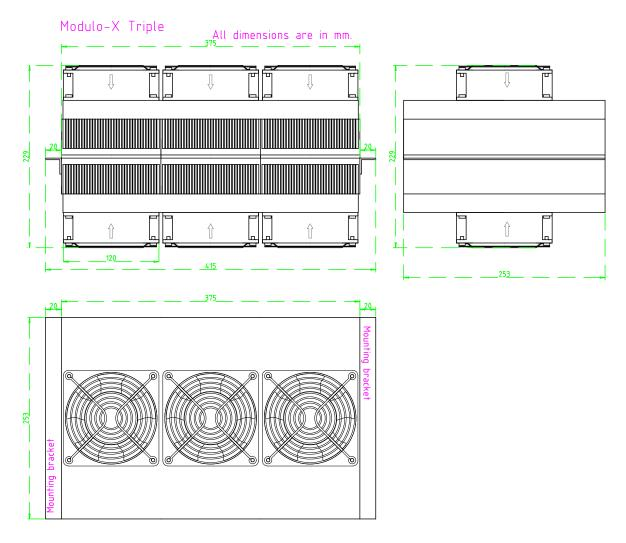


All dimensions are in mm.









Thermoelectric Conversion Systems Limited (TCS) does not assume any responsibility for use of any circuit described, no circuit patent licenses are implied and TCS reserves the right at any time without notice to change said circuitry and specifications.

This TCS product is not authorised for use as critical component in life support devices.

Thermoelectric Conversion Systems Limited - www.TEConversion.com